Hampstead Forum: Vision consultation questionnaire

Thursday, November 06, 2014

394

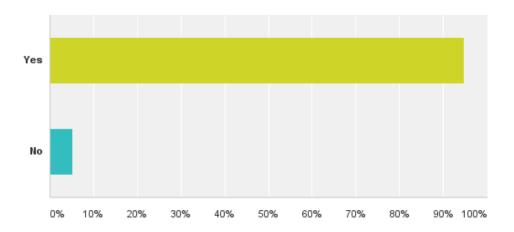
Total Responses

Date Created: Thursday, September 04, 2014

Complete Responses: 359

Q1: Do you live inside the Hampstead Forum area?

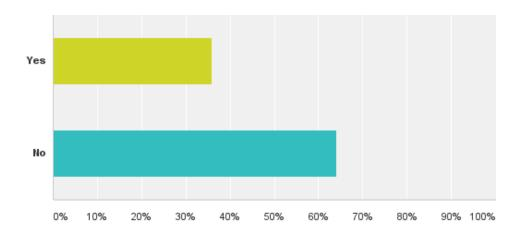
Answered: 368 Skipped: 26



Answer Choices	Responses
Yes	94.84 % 349
No	5.16 % 19
Total	368

Q2: Do you work inside the Hampstead Forum area?

Answered: 306 Skipped: 88

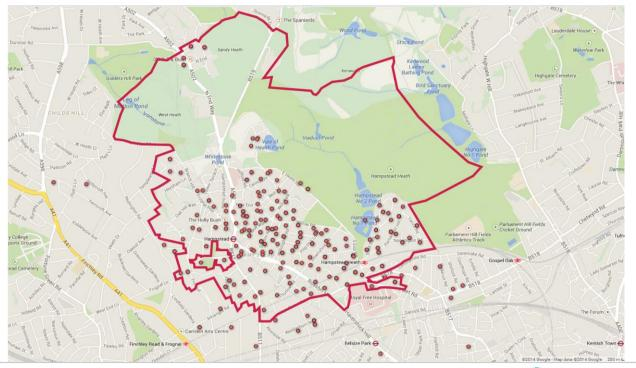


Answer Choices	Responses	
Yes	35.95%	110
No	64.05%	196
Total		306

Vision questionnaire:

Distribution of respondents

The outline around Church Row and Perrins Walk represents a separate neighbourhood forum. Dots may represent more than one respondent per postcode.





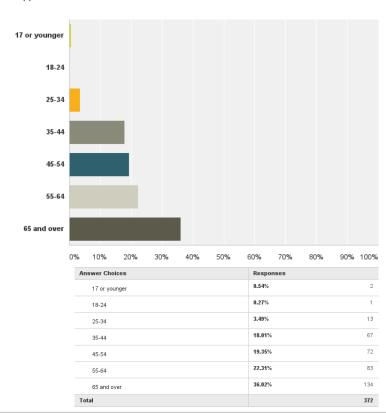
Q3: Please indicate how strong you support the following from our Vision consultation document.

Answered: 390 Skipped: 4

For further information, please refer to "Question3_Detailed_Data_Charts.pdf" on www.hampsteadforum.org

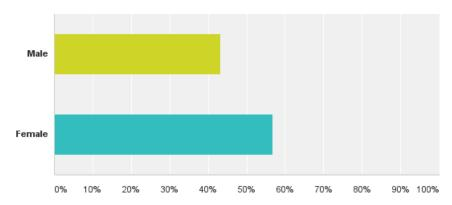
Q5: To which age group do you belong?

Answered: 372 Skipped: 22



Q6: Are you male or female?

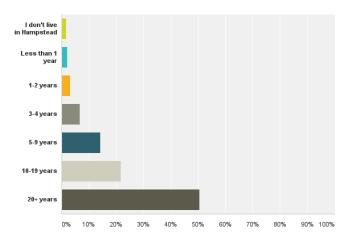
Answered: 372 Skipped: 22



Answer Choices	Responses
Male	43.28 % 161
Female	56.72 % 211
Total	372

Q8: How long have you lived in Hampstead?

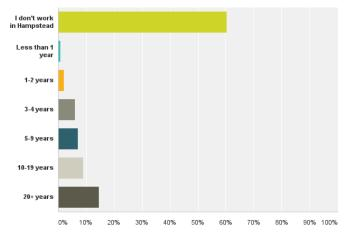
Answered: 374 Skipped: 20



Answer Choices	Responses	
I don't live in Hampstead	1.60%	6
Less than 1 year	2.14%	8
1-2 years	3.21%	12
3-4 years	6.68%	25
5-9 years	14.17%	53
10-19 years	21.66%	81
20+ years	50.53%	189
Total		374

Q9: How long have you worked in Hampstead?

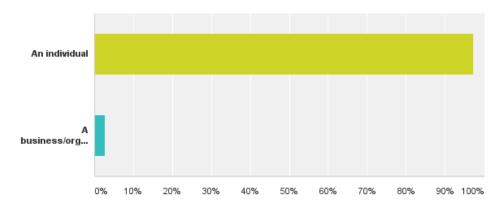
Answered: 335 Skipped: 59



Answer Choices	Responses	
l don't work in Hampstead	60.30%	202
Less than 1 year	0.90%	3
1-2 years	2.09%	7
3-4 years	5.97%	20
5-9 years	7.16%	24
10-19 years	8.96%	30
20+ years	14.63%	49
Total		335

Q10: I am responding as

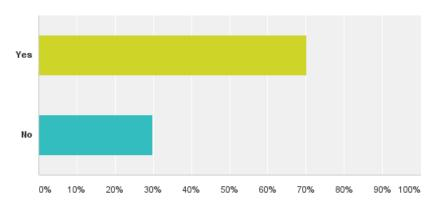
Answered: 375 Skipped: 19



Answer Choices	Responses
An individual	97.33 % 365
A business/organisation	2.67% 10
Total	375

Q15: I am happy to be contacted to provide more detailed feedback

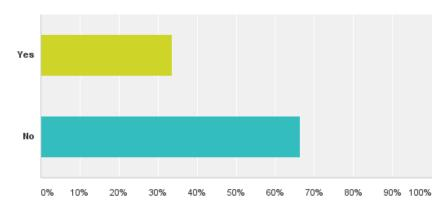
Answered: 289 Skipped: 105



Answer Choices	Responses	
Yes	70.24%	203
No	29.76%	86
Total		289

Q16: I would like to volunteer to help

Answered: 256 Skipped: 138



Answer Choices	Responses
Yes	33.59 % 86
No	66.41 % 170
Total	256